

ଯୀଶୁ ମାପ୍ରୁର୍ ଜନମ୍

Odia Koraput, Odisha, India For permission to reuse, contact the copyright holder.

For the Teacher

This Big Book is designed to be used for two weeks. It promotes enjoyment of storybooks, development of vocabulary, the skills of prediction, sequencing and main idea, and the understanding that books are made up of words.

On Monday, the teacher

- shows everyone the cover of the book
- reads the title, while moving a finger under it
- turns to the first page, and discusses the picture (asks the children to predict what will happen)
- reads the text on the first page, fluently (not slowly), and
- asks the children what they think they will see on each page. (The teacher is the only one "reading.")

On **Tuesday**, the teacher

- $\bullet\,$ shows everyone the book, and
- reads the story again, following the words with a finger, without as much discussion of the pictures.

On Wednesday, the teacher

- invites children to join in with "reading" when the story comes to parts which are familiar to them
- shows a flashcard from the story and tells the class what the card says, and
- invites children to find the same word in the storybook (or to match the card with the word in the book to see if it is the same) On **Thursday**, the teacher
- points smoothly to the words in the story and lets some volunteers "read" a page, if they can remember the story by now, and
- lets the children match the flashcards to the words in the story.

On Friday, the children


• act out (dramatize) the story as others help the teacher "read" it.




ମରିୟମ୍ ଗୋଟେକ୍ କୁଆଁରି ଟୋକିରୟ୍ ।




ଯୋସେପ୍ ସଙ୍ଗେ ତେର୍ ମାଙ୍ଗ୍ନି ହିଆରୟ୍ ।




ସର୍ଗର୍ ଦୁତ୍ ମରିୟମ୍ ପାକେ ଆୟ୍ଲି



ମରିୟମ୍କେ କୟ୍ଲି, ତକେ ଗୋଟ୍ ପିଲା ହେଦେ ।



ଯୋସେପ୍ ଆୟ୍ରି ମରିୟମ୍ ବେଥ୍ଲିହିମେ ଗଲା ।



ସେମାନ୍କେ ରୟବାକାଜେ ଜାଗା ନାଇଁରୟ୍,ତେବେ ଗୋଟ୍ ଗରୁସାଲେ ରୟ୍ଲା ।



ମରିୟମ୍ ଗାୟ୍ସାଲେ ଗୋଟ୍ ପିଲା ଜନମ୍ କର୍ଲି, ତାକର୍ ନାଁ ଯୀଶୁ ।

